

COMP1730/COMP6730 Programming for Scientists

Functions, part 2



Announcements

- Homework 4 is due at 9:00am next Monday
- ★ Homework 4 marking in the labs next week.
- If you want to change lab groups next week, the deadline to do so is 12:00pm Monday.



Lecture outline

- * Recap of functions.
- * Namespaces & references.

Functions (recap)

- * A *function* is a piece of code that can be *called* by its name.
- * Why use functions?
 - Abstraction: To use a function, we only need to know what it does, not how.
 - Readability.
 - Divide and conquer break a complex problem into simpler problems.
 - A function is a logical unit of testing.
 - Reuse: Write once, use many times (and by many).

Function definition

- ★ The function suite is defined by indentation.
- * Function *parameters* are variables local to the function suite; their values are set when the function is called.
- The def statement only defines the function
 it does not execute the function.

Function call

* To call a function, write its name followed by its arguments in parentheses:

```
change_in_percent (435, 499)
```

- * Order of evaluation: The argument expressions are evaluated left-to-right, and their values are assigned to the parameters; then the function suite is executed.
- * return expression causes the function call to end, and return the value of the expression.



Functions without return

- * A function call is an expression: its value is the value return'd by the function.
- * In python, functions always return a value: If execution reaches the end of a function suite without executing a return statement, the return value is the special value None of type NoneType.
- Note: None-values are not printed in the interactive shell (unless explicitly with print).



Namespaces



Namespaces

- Assignment associates a (variable) name with a reference to a value.
 - This association is stored in a namespace (sometimes also called a "frame").
- * Whenever a function is called, a new *local* namespace is created.
- Assignments to variables (including parameters) during execution of the function are done in the local namespace.
- The local namespace disappears when the function call ends.

Scope

- * The scope of a variable is "the set of program statements over which a variable exists (i.e., can be referred to)".
 - In other words, the set of program statements over which the namespace that the variable is defined in persists.
- * Because there are several namespaces, there can be different variables with the same name in different scopes.

def f(x):

$$y = x ** 2$$

return $y - 1$
 $x = 1$
 $y = f(x + 1)$

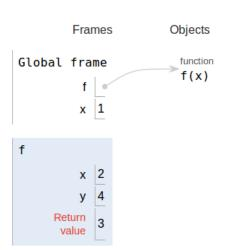


Image from pythontutor.com



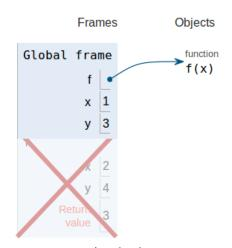


Image based on pythontutor.com

The local assignment rule

- * python considers a variable that is assigned **anywhere** in the function suite to be a "*local variable*" (this includes parameters).
- * When a non-local variable is evaluated, its value is taken from the (enclosing) global namespace.
- * When a local variable is evaluated, only the local namespace is checked.
 - If the variable is not defined there, python raises an UnboundLocalError.
- * The rule considers only *variable assignment*.

```
def f(x):
                    def f(x):
                         if y < 1:
    return x ** y
                             y = 1
>>> y = 2
                         return x ** y
>>> f(2)
                    >>> y = 2
                    >>> f(2)
                    UnboundLocalError:
                     local variable 'y'
                     referenced before
                     assignment
```



- * Modifying is not assignment!
 - Assignment changes/creates the association between a name and a reference (in the current namespace).
 - A modifying operation on a mutable object including index and slice assignment – does not change any name–value association.

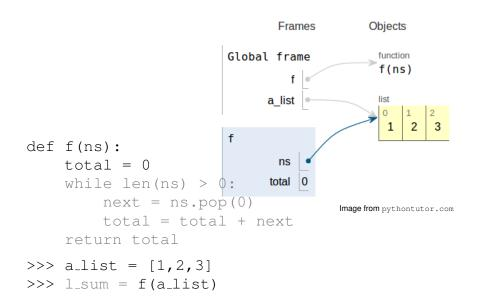
```
def f(x):
    y = x ** 2
    f_list.append([x,y])
    return y
>>> f_list = []
>>> f(2)
>>> f(3)
>>> f_list
[[2, 4], [3, 9]]
```



Argument values are references

- * When a function is called, its parameters are assigned *references* to the argument values.
 - If an argument value refers to a mutable object (for example, a list), modifications to this object made in the function are visible outside the function's scope.

```
def f(ns):
    total = 0
    while len(ns) > 0:
        next = ns.pop(0)
        total = total + next
    return total
>>> a_list = [1, 2, 3]
>>> f(a_list)
>>> a list
```





Other namespaces

- python's built-in functions are defined in a separate namespace.
- Imported modules are executed in their own namespace.
 - Names in a module namespace are accessed by prefixing the name of the module.
- User-defined classes and objects (not covered in this course) also have their own namespace
- * Assignments (and defs) made outside a function call are stored in the *global* namespace.



Searching for variables

- * When evaluating a variable python checks namespaces in a specific order <u>LEGB</u>.
 - Local python checks in the local namespace (i.e. within the function definition).
 - Enclosing within a class definition or an enclosing function definition.
 - Global within the global namespace.
 - Built-ins anything built into python.
- Python uses the first version of the variable it finds.
- * If none of the namespaces contain the variable, python raises a NameError.



Why have namespaces?

- Why have namespaces at all, why not just have everything global?
- Namespaces are about organisation and access control.
- * Like most aspects of code quality, they become more important the larger the project.
- Place limitations on the life of a variable and where it can be changed.
- If anyone can modify any variable from anywhere in the project, and your project contains 2 million lines of code, how can you tell where (and why) a value was changed?



Guidelines for good functions

- * Within a function, access only local variables.
 - Use parameters for all inputs to the function.
 - Return all function outputs (for multiple outputs, return a tuple or list).
 - ...except if the specific purpose of the function is to send output elsewhere (e.g., print).
- ⋆ Don't modify mutable argument values, unless the *specific purpose* of the function is to do that.
- * Rule #4: No rule should be followed off a cliff.